

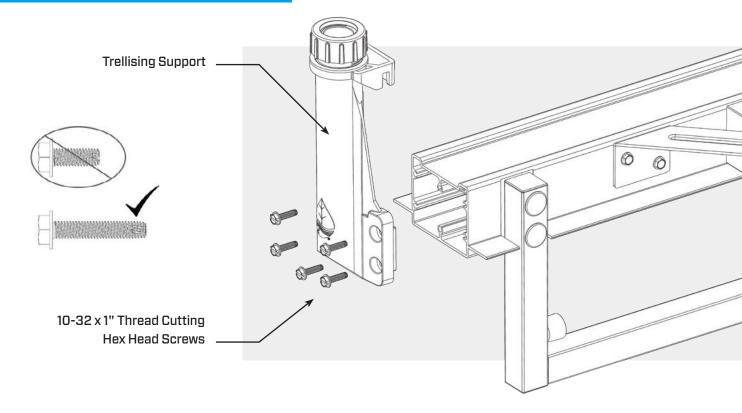
Slide Bench TRELLISING SUPPORTS



ASSEMBLY INSTRUCTIONS

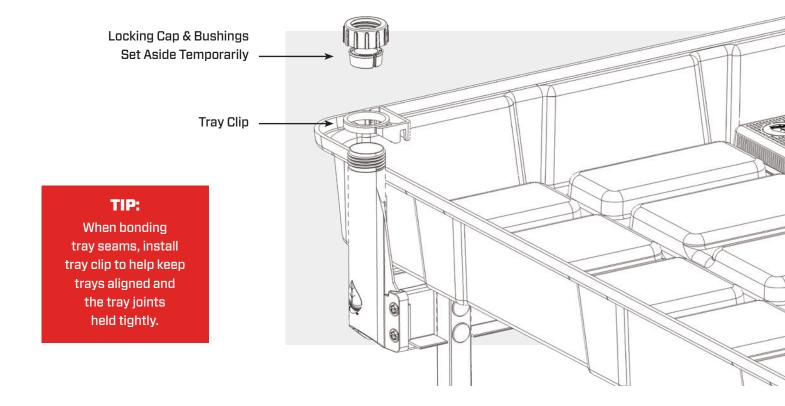
REFERENCE PN: HGC706168

Step A. Install Trellising Support



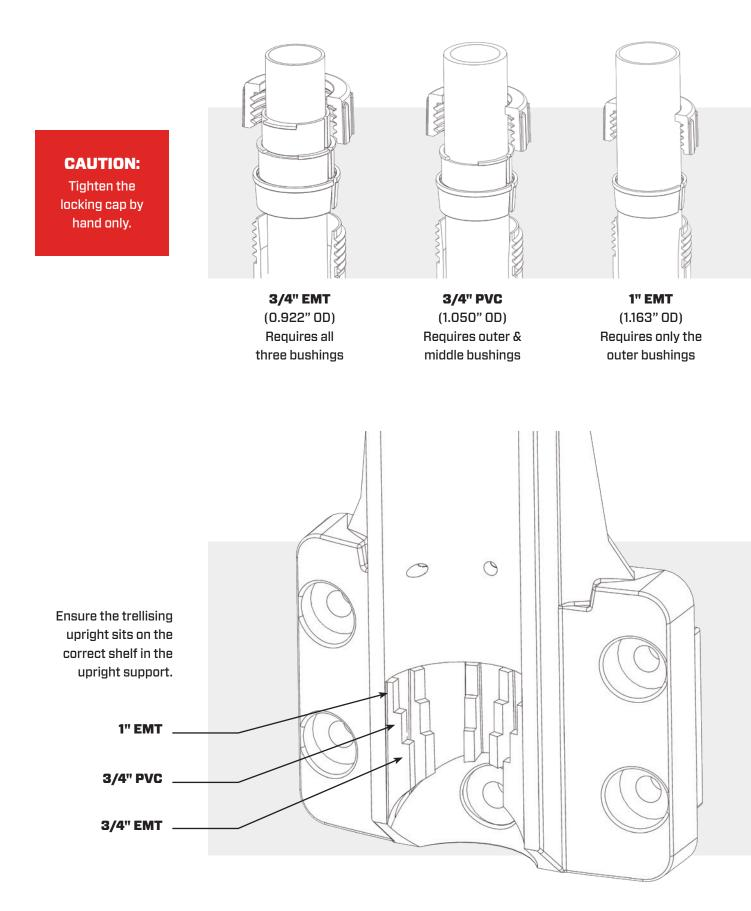
Step B. Install Trays

Follow step 11 from the Botanicare[®] Slide Bench assembly procedure. The full installation manual can be found at: https://www.botanicare.com/growmod/#resources



Step C. Install Trellising Uprights

The Trilock™ Trellising Supports are designed to accommodate these uprights:





BOTANICARE®

TECHNICAL SUPPORT: 1-888-808-4826

HGC706168-01_CC11602_BotanicareTriLockManual110272_210714ae