

# MOUNTING BARS GROW TENT ACCESSORY BARS

### **WELCOME**

Thank you for choosing AC Infinity. We are committed to product quality and friendly customer service. If you have any questions or suggestions, please don't hesitate to contact us. Visit www.acinfinity.com and click contact for our contact information.

#### **MANUAL CODE HCA2211X1**

PRODUCT	MODEL	UPC-A
Grow Tent Mounting Bars (2x2)	AC-HCA22	819137023550
Grow Tent Mounting Bars (2x4)	AC-HCA24	819137023567
Grow Tent Mounting Bars (3x3)	AC-HCA33	819137023574
Grow Tent Mounting Bars (4x4)	AC-HCA44	819137023581
Grow Tent Mounting Bars (5x5)	AC-HCA55	819137023598

## **MANUAL INDEX**

Manual Index	Page 5
Product Warning	Page 6
Key Features	Page 7
Product Contents	Page 8
Installation	Page 9
Tent Setup	Page 12
Weight Restrictions	Page 13
Other AC Infinity Products	Page 14
Warranty	Page 15

## PRODUCT WARNING







TO REDUCE THE RISK OF INJURY TO PERSONS OR DAMAGE TO PRODUCTS, OBSERVE THE FOLLOWING:

- 1. Read all instructions before installing and using this product.
- If you are unfamiliar or have doubts about performing this product's installation, seek the services of a qualified, trained, and licensed professional. Inappropriate installation will void this product's warranty.
- Do not use a mounting bar to replace a grow tent roof bar. These bars are not replacements and will not support the weight of LED grow lights or heavy ventilation equipment.
- This product pairs with those that have rotating parts. Safety precautions should be exercised during the installation, operation, and maintenance of this product.

## **KEY FEATURES**

#### **HEAVY DUTY**


Made of thick, resilient steel that can support the weight of equipment like clip-on fans and LED side lighting.

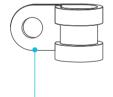
#### **CFM\* INCREASE**

Retains your grow tent's shape to maximize interior space for more plants and equipment by preventing tent wall bowing.

#### **VERSATILE**

Capable of many arrays to create support systems for inter-canopy side lighting, trellises, and more.





#### TIGHTER GRIP

Grip padding with various thickness levels ensure a tighter hold onto any grow tent frame of any size.



Hook-and-loop straps can loop around thick tent poles and can be adjusted to raise or lower the mounting bars.

**GREATER SUPPORT** 

Included support clamps

doubles the bars' weight

capacity to carry more or

larger accessories.

<sup>\*</sup>Cubic feet per minute

## **PRODUCT CONTENTS**

	AC-HC22	AC-HCA24		AC-HC33	AC-HCA44	AC-HCA55
LENGTH	2 FT	2 FT	4 FT	3 FT	4 FT	5 FT
QUANTITY	x4	x2	x2	x4	x4	х4

#### **ALL MODELS**



HOOK AND LOOP STRAP (x8)



SUPPORT CLAMP (for poles at least 16mm) (x4)



THIN ADHESIVE SILICONE PAD (x8)



SUPPORT CLAMP (for poles at least 22mm) (x4)



THICK ADHESIVE SILICONE PAD (x8)

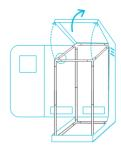


MACHINE SCREW AND NUTS (x8)

## **INSTALLATION**

#### STEP 1

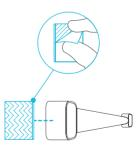
Remove your grow tent\* walls before installing the mounting bars.



\*Sold separately

#### STEP 2

Place the adhesive silicone pads at the ends of each mounting bar, matching the correct size pads on both sides so that the bar fits snug on the grow tent poles.

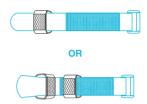


## **INSTALLATION**

#### STEP 3

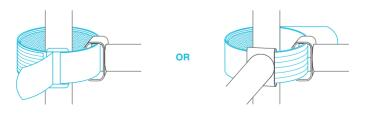
Route the hook-and-loop straps through the bar opening located at its ends, making sure the buckle is outside and the padded side is inside.

This strap can loop around up to two bar openings.



#### STEP 4

Wrap the hook-and-loop strap around the grow tent pole and route it through its buckle. Tighten and secure the strap.



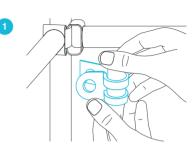
## **INSTALLATION**

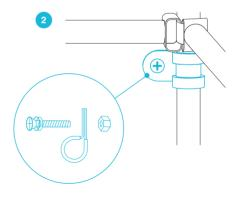
#### STEP 5

Select the support clamp size that best matches your grow tent bar for greater reinforcement.

Apply smaller clamps for poles at least 16mm and larger clamps for poles at least 22mm.

- 1. Open the support clamp around the bar.
- Tighten and secure the clamp with the nut and screw so that its flat side is parallel to your grow tent's walls.






## **TENT SETUP**

#### STANDARD ORIENTATION

The standard orientation will prevent your grow tent from bowing.

This configuration can also be used as a support system that allows elastic trellis nets to hook onto the side bars.

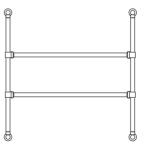


#### SUPPORT ORIENTATION

The support orientation will provide general use support throughout your grow tent.

This configuration can be used to support your plant's weight, carry accessories, or produce separate spaces within your tent.

It will also enable targeted environmental adjustments such as inter-canopy lighting when using grow light bars or spot airflow when using clip-on fans.



## **WEIGHT RESTRICTIONS**

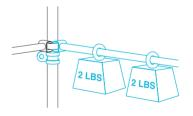
#### SINGLE BAR

A single mounting bar can hold up to 2 lbs when installed onto a CLOUDLAB grow tent.\*



#### SINGLE BAR AND SUPPORT CLAMP

A single mounting bar with a support clamp can hold up to 4 lbs when installed onto a CLOUDLAB grow tent.



## **AC INFINITY PRODUCTS**

#### **Circulator Clip Fans**

The CLOUDRAY series is a line of clip fans designed to provide precise air circulation for all stages of a plant's growth cycle. Features digital controls to achieve ten speed levels, as well as a heavy-duty clamp constructed to tightly grip onto grow tent poles of all sizes.



#### **Trellis Nets**

A tearproof grow tent net designed to improve lateral plant growth and provide weight-bearing support capable of handling heavier vegetation. Using versatile steel hooks, this durable trellis netting is crafted to securely clip onto grow tent's frames and withstand acute stretching.



#### **Grow Light Bars**

The IONBEAM series is a line of grow light bars designed to maximize plant growth by accelerating your plant's photosynthesis. Features the latest LED technology to efficiently produce full-spectrum and targeted lighting, as well as magnetic mounting to use as inter-canopy lighting. Includes a digital controller with programming modes to schedule and activate ten intensity levels.



00000000000

Grow devices will be sold separately and may still be in development at the time of your purchase of this product.

## WARRANTY

This warranty program is our commitment to you, the product sold by AC Infinity will be free from defects in manufacturing for a period of two years from the date of purchase. If a product is found to have a defect in material or workmanship, we will take the appropriate actions defined in this warranty to resolve any issues.

The warranty program applies to any order, purchase, receipt, or use of any products sold by AC Infinity or our authorized dealerships. The program covers products that have become defective, malfunctioned, or expressively if the product becomes unusable. The warranty program goes into effect on the date of purchase. The program will expire two years from the date of purchase. If your product becomes defective during that period, AC Infinity will replace your product with a new one or issue you a full refund.

The warranty program does not cover abuse or misuse. This includes physical damage, submersion of the product in water, incorrect Installation such as wrong voltage input, and misuse for any reason other than intended purposes. AC Infinity is not responsible for consequential loss or incidental damages of any nature caused by the product. We will not warrant damage from normal wear such as scratches and dings.

Contact our dealers department at dealers@acinfinity.com or (626) 838-4656 for more information about our dealers and distributors program. Contact our customer service department at <a href="support@acinfinity.com">support@acinfinity.com</a> or 626-923-6399 for product and warranty assistance. Our business hours are Monday through Friday, 9:00 am to 5:00 pm PST.



If you have any issues with this product, contact us and we'll happily resolve your problem or issue a full refund!

